# AI Rajhi Saving and Liquidity Fund - USD

## Month Ending June 2023





Achieve steady capital appreciation by generating reasonable returns and provide liquidity thereon through direct/indirect investment in Shariah compliant short-term trading instruments denominated in US \$.

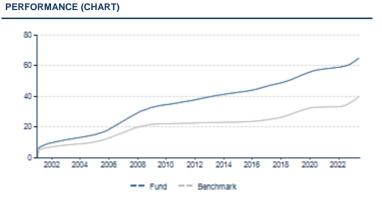
## PRICE INFORMATION (End of June 2023)

Net Asset Value Per Unit \$ 2,435.1862 0.36 % Change (MoM) \$ 8.6949 Total Fund Units 87,193 Total Net Assets 212,331,096.56 \$

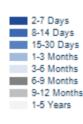
#### PERFORMANCE (TABLE)

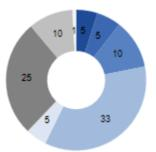
OBJECTIVE

Track Record	1 Year	3 Years	5 Years	10 Years	Since Inception
Positive Performance (Months)	12.00	36.00	60.00	120.00	391.00
Outperformance Against	-	20.00	37.00	87.00	306.00
Short-term Return (%)	1 Month	3	6	QTD	YTD
Fund	0.36	1.07	2.08	1.07	2.08
Benchmark	0.42	1.28	2.45	1.28	2.45
Calendar Returns (%)	2018	2019	2020	2021	2022
Fund	2.11	2.52	1.40	0.72	1.70
Benchmark	2.39	2.32	0.61	0.16	2.44
Cumulative Returns (%)	1 Year	3 Years	5 Years	10 Years	Since Inception
Fund	3.31	5.07	10.00	17.50	143.52
Benchmark	4.35	5.25	9.60	13.70	104.47
Annualized Returns (%p.a.)	1 Year	3 Years	5 Years	10 Years	Since Inception
Fund	3.31	1.66	1.92	1.63	2.78
Benchmark	4.35	1.72	1.85	1.29	2.22



## MATURITY BREAKDOWN (%Total Net Assets)





# FEATURES Fund Type

Fund Type	Open Ended Money Market Fund			
Fund Domicile	Saudi Arabia			
Risk Level	Low			
Inception Date	December 1990			
Inception Price	USD 1000 Per Unit			
Fund Currency	US Dollar			
Benchmark	Term SOFR 1M			
Subscription Fee	Nil			
Management Fee	16.00% Annually			
Performance Fee	Nil			
Minimum Subscription	USD 250			
Minimum Additional Subscription	USD 100			
Minimum Redemption	USD 100			
Valuation Frequency & Days	Daily - Sunday to Thursday			
Cut-Off Time & Day	Before 5 PM - Prior to Valuation Day			
Announcement & Payment Day	Following the Valuation Day			
Trade Execution	T + 2 (Third Business Day)			
Fund Manager	Al Rajhi Capital			
Custodian	AlBilad Investment Company clientservices@albilad-capital.com			

#### STASTICAL ANALYSIS

Performance (Annualized)	1 Year	3 Years	5 Years	10 Years	Since Inception
Excess Returns (%)	-1.04	-0.06	0.07	0.33	0.55
Alpha (%)	-1.83	0.55	0.74	0.85	0.92
<b>Risk</b> (Annualized)	1 Year	3 Years	5 Years	10 Years	Since Inception
Maximum Drawdown (%)	-	-	-	-	-
Standard Deviation (%)	0.30	0.37	0.31	0.25	0.46
Downside Risk (SSD) (%)	0.23	0.19	0.20	0.14	0.29
MARKET SENSITIVITY (Annualized)	1 Year	3 Years	5 Years	10 Years	Since Inception
Beta	1.20	0.64	0.64	0.59	0.83
REWARD TO RISK (Annualized)	1 Year	3 Years	5 Years	10 Years	Since Inception
Sharpe Ratio	10.92	4.38	6.12	6.50	5.97
Information Ratio	-7.62	-0.26	0.36	1.80	2.66
Tracking Error	0.14	0.23	0.20	0.18	0.20

#### LATEST AWARDS AND RANKINGS (AS AT 30 June 2023)

Q





#### DISCLAIMER

Al Rajhi Capital is an Authorized Person under the APR with license number37-07068 granted by the CMA. Past performance is neither an indication nor a guarantee of future returns. The value of units and income from them can go up or down; investors may receive less than what they have originally invested. Additionally, fees charged on funds and currency exchange rates may have additional adverse effects. Investors should consider their individual and financial situation prior to entering into a specific product/fund and should seek advice from investment and legal professionals. Detailed and specific information related to the product is provided in the terms and conditions applicable to the fund which should be read and understood prior to entering into it.

Al Rajhi Capital Head Office, King Fahad Road, P. O. Box 5561, Riyadh 11432, Kingdom of Saudi Arabia. Tel.: 920005856 Email: customerservice@alrajhi-capital.com URL: www.alrajhi-capital.com

